
Open/A Grade Doubles

| Pool 1 | OPEN Winner | | | | | esh | wat | er/E | dgl | ey | | | Pool 2 | | | | | Spo | nso | reo | d by | /: Pi | izza O | n Myer | | | | | | | | | |
|---|--------------------------------|-------------------|----|---------|----------|--------------------|-----|---------------------------------|----------------------------------|----------|--|---|---|--------|-------|-------------|-------|----------|----------------------------------|-------------------|-------------------------------|---------------|--------|----------|--|-----|-----|---|---|----|--|-----|-----|
| Player | | 1 | | | 2 | | | | 3 | | Total | Position | Player | 1 | | | 2 | | | 3 | | | Total | Position | | | | | | | | | |
| Corinne Yallup-C | ross | | | | 13 | 16 | 7 | 15 | 13 | 15 | | | Jordan Rounds | | | | 15 | 15 | 1 | 5 | 12 | 9 | | | | | | | | | | | |
| Adam Lande | | | | | | | 7 | 15 | 16 | 0/1 | 2nd | Chris Rounds | | | | 10 | 11 | 1 | 0 | 15 | 15 | 1/1 | 2nd | | | | | | | | | | |
| Brandon Smit | s | s 15 15 15 | | | 15 15 15 | | | 15 | | | 13 | 12 | | 1/0 | 1st | Matt Howard | 10 11 | | | | | 1 | 0 | 11 | | 0/2 | 3rd | | | | | | |
| Steve Theologe | ou | 13 16 7 | | 13 16 7 | | 13 16 7 | | 13 16 7 | | 13 16 7 | | 13 16 7 | | | | | 15 | 15 | | 1/0 | 151 | Nelson Howard | 15 | 15 | | | | 1 | 5 | 15 | | 0/2 | 510 |
| Carl Freshwat | er | 7 | 15 | 16 | 15 | 15 | | | | | | | Sylvia Tiet | 10 | 15 | 15 | 15 | 15 | | | | | ~ ~ | | | | | | | | | | |
| Mark Edgley | | 15 | 13 | 15 | 13 | 12 | | | | | | | Marcus Horvat | 15 | 12 | 9 | 10 | 11 | | | | | 2/0 | 1st | | | | | | | | | |
| SU 8:40am DO01 SU 10:00am DO02 SU 12:00pm DO03 | Freshwater/Edgley | | | | | I Ier Y I | | 13 15 15 7 13 15 | 16 15 13 15 12 12 | 15 15 | | SU 9:20am DO04 SU 10:40am DO05 SU 12:40pm DO06 | Rounds/Rounds Howard/Howard Rounds/Rounds Tiet/Horvat Howard/Howard Tiet/Horvat | | | | | | 15 10 15 10 10 10 |) 1 1 1 | 15 12 9 5 15 5 | i | | | | | | | | | | | |
| DO03 Freshwater/Edgley SU 2:40pm Smits/Theologou DO07 Tiet/Horvat | | | | | | | | 15 13 | 15 6 | | Final Position 1st 2nd | | | | | | | | | | | | | | | | | | | | | | |
| SU 2:00pm DO08 | DO08 Rounds/Rounds | | | | | | | | 16 14 | 16 15 | 45 | 3rd 4th | 2 nd A team in each pool plays off for 3 nd and 4 nd positions | | | | | | | | | | | | | | | | | | | | |
| DO09 | SU 1:20pmFreshwateDO09Howard/H | | | | | | | | 14 16 | 15 13 | 15 8 | 5th | 3rd A team In Pool B po | ool pl | ays c | off ag | ainst | t Open f | eam | | | | | | | | | | | | | | |

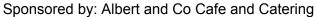
Round Robin - Each match is best of 3 games to 15 points, if score is 14 all, play to 16.

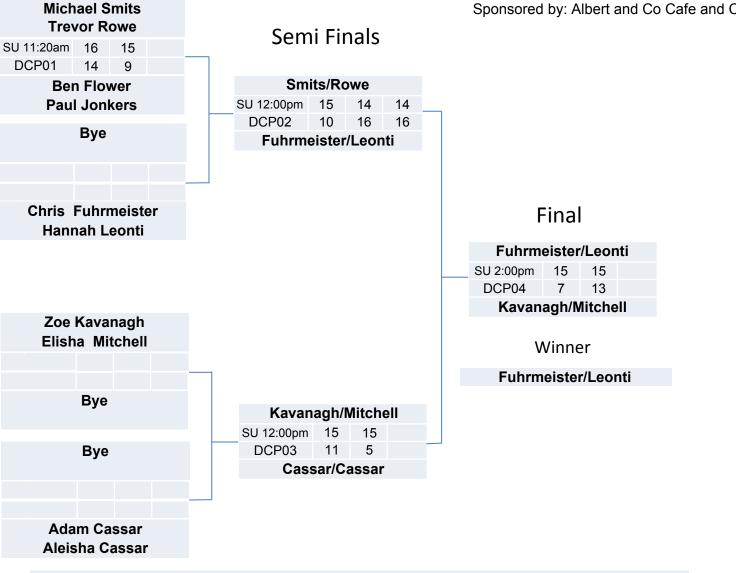
Each A Grade pool winner will be the team which has won the most matches against other A Grade teams. If matches are tied, total games won decides the winner. If games won are tied, the team who won the match between the two tied teams will be the winner. If a match requires a 3rd game, the change of server happens when the combined total of points reaches 15.



Quarter Finals

C Grade Doubles Plate





Knockout - Each match is best of 3 games to 15 points, if score is 14 all, play to 16. If a match requires a 3rd game, the change of server happens when the combined total of points reaches 15.

D Grade Doubles

| Round 1 | Round 2 | S Finals | ponsored by: Petos Painting | | | | | |
|--|--|--|-----------------------------|--|--|--|--|--|
| 1. Troy Waddell Sue Gourley 8. Bye | I. Waddell/Gourley SU 11:20am 12 15 7 DD04 15 12 15 4. Bell/Peterson | 1.Bell/PetersonSU 2:00pm91613DD061515152.Marturano/Lander-Mitchel | 2nd | | | | | |
| James Hill Chioe Yallup-Cross SU 8:40am 15 15 DD01 3 2 Roz Robertson | 2. Hill/Yallup-Cross SU 10:40am 10 14 DD05 15 16 3. Marturano/Lander-Mitchell | 3. Hill/Yallup-Cross SU 12:40pm 12 9 DD07 15 15 4. Waddell/Gourley | 4th 3rd | | | | | |
| Samantha Walker 3. Olivia Gourley Bren Dodson SU 9:20am 12 15 15 DD02 15 11 16 Jarrod Marturano | | | | | | | | |
| ^{6.} Jackson Lander-Mitchell 4. Ben Bell loff Poterson | | | | | | | | |

Jeff Peterson

Brendan O'Kelly

Sam O'Kelly

11

15

15

6

15

11

SU 10:00am

DD03

5.

D Grade Doubles Plate

Sponsored by: Stellar

| | Player | 1 | | 2 | | 3 | | | Total | Position | | | |
|---|-----------------|----|----|----|----|----|----|------|-------|----------|------|------|--|
| 1 | Roz Robertson | | | | 16 | 10 | 15 | 12 | 13 | | 1/1 | 2nd | |
| | Samantha Walker | | | | 14 | 15 | 12 | 15 | 15 | | ., . | 2110 | |
| 0 | Olivia Gourley | 14 | 15 | 12 | | | | 14 5 | | | 0/2 | 3rd | |
| 2 | Bren Dodson | 16 | 10 | 15 | | | | 16 | 15 | | 0/2 | JIU | |
| • | Brendan O'Kelly | 15 | 15 | | 16 | 15 | | | | | 2/0 | 1st | |
| 3 | Sam O'Kelly | 12 | 13 | | 14 | 5 | | | | | 2/0 | 151 | |

| SU 12:00pm | Robertson/Walker | 16 | 10 | 15 |
|------------|------------------|----|----|----|
| DDP01 | Gourley/Dodson | 14 | 15 | 12 |
| | | | | |
| SU 1:20pm | Robertson/Walker | 12 | 13 | |
| DDP02 | O'Kelly/O'Kelly | 15 | 15 | |
| | | | | |
| SU 2:40pm | Gourley/Dodson | 14 | 5 | |
| DDP03 | O'Kelly/O'Kelly | 16 | 15 | |

Winner: O'Kelly/O'Kelly

Round Robin - Each match is best of 3 games to 15 points, if score is 14 all, play to 16. The winner will be the team which has won the most matches. If matches are tied, total games won decides the winner. If games won are tied, the team who won the match between the two tied teams will be the winner. If a match requires a 3rd game, the change of server happens when the combined total of points reaches 15.

E Grade Doubles

Pool 1

Pool 2

Sponsored by: B & C Magnetic

| Player | | 1 2 | | | 3 | | | Total | Position | Player | | 1 | | 2 | | | 3 | | | Total | Position | | | | | | | | | | | | |
|----------------|------------------------|----------|-------|--------|---------|----|-------------------------------|-------|------------------|---|---------------------|----|----|-----------|----|------|-----|----|-------|-------|----------|----|---|---|--|--|--|--|--|----|----|-----|-----|
| Talia Tatham | | | 15 | 5 15 3 | | 4 | 1/1 | | 2nd | Amelia Brigden | | | | 15 15 | | | 15 | 9 | 15 | 2/0 | 1st | | | | | | | | | | | | |
| Robert Coates | | | 11 | 13 | 15 | 15 | | ., . | 2110 | Cheryl Brigden | | | | 4 | 7 | | 13 | 15 | 10 | | 151 | | | | | | | | | | | | |
| Hayden Waddell | 11 | 13 | | | 9 | 4 | 4 0/ | | 3rd | Claire Lander-Mitchell | 4 | 7 | | | | | 15 | 5 | 9 | 0/2 | 3rd | | | | | | | | | | | | |
| Jed Key | 15 | 15 | | | 15 | 15 | | 0/2 | JIG | George loakim | 15 | 15 | | | | | | | | | | | | | | | | | | 15 | 15 | 0/2 | JIU |
| John Carle | 15 | 15 | 15 | 5 15 | | | | 2/0 | 1st | Angela Printz | 13 | 15 | 10 | 10 | 15 | 15 | | | | 1/1 | 2nd | | | | | | | | | | | | |
| Frank Dunk | 3 | 4 | 9 | 4 | | | | 210 | 131 | Marg Gunsser | 15 | 9 | 15 | 15 | 5 | 9 | | | | 1/1 | Znu | | | | | | | | | | | | |
| SU 8:40am | Tatham/Coates | | | | | | SU 8:40am Tatham/Coates 15 15 | | | | | | | SU 9:20am | Λ | Rria | don | | Brigo | don | | 15 | 1 | 5 | | | | | | | | | |
| DE01 | Waddell/Key | | | | | 11 | 13 | | | Lan | - | | | - | | | 4 | 7 | | | | | | | | | | | | | | | |
| SU 10:00am | Tatham/Coates | | | | | 3 | 4 | | | SU 10:40am | A.Brigden/C.Brigden | | | | | | | 15 | ç |) 1 | | | | | | | | | | | | | |
| DE02 | Carle/Dunk | | | | 3 15 | 4 | | | DE05 | Printz/Gunsser | | | | | | | 13 | | | | | | | | | | | | | | | | |
| SU 11:20am | Waddell/Key | | | | 9 | 4 | | | SU 12:00pm | Lander-Mitchell/loakim | | | | | | n | 15 | Ę | 5 9 | | | | | | | | | | | | | | |
| DE03 | Carle/Dunk | | | | | 15 | 15 | | | DE06 | Printz/Gunsser | | | | | | | 10 | | | | | | | | | | | | | | | |
| | | | | | | | | | Final Positio | | | | | | | | | | | | | | | | | | | | | | | | |
| SU 2:40pm | Carle/Dunk | | | | | | 15 | | 1st | T ^{at} team in each pool plays on for T ^{at} and 2 rd position | | | | | | ns | | | | | | | | | | | | | | | | | |
| DE07 | A.Br | igden/C | :.Br | igden | | 7 | 9 | | 2nd | | | | | | | | | | | | | | | | | | | | | | | | |
| SU 2:00pm | | | | | | 15 | 14 | 15 | 3rd | 2 nd team in each pool plays off for 3 nd and 4 nd positions | | | | | | | | | | | | | | | | | | | | | | | |
| DE08 | Printz/Gunsser 7 16 12 | | | | | | | | 4th | | | | | | | | | | | | | | | | | | | | | | | | |
| SU 1:20pm | | | | | | | 15 | | 5th | 3 rd team In each pool plays off for 5 th and 6 th positions | | | | | | | | | | | | | | | | | | | | | | | |
| DE09 I | Lande | er-Mitch | nell/ | loakin | 1 | 6 | 4 | | 6th | | | | | | | | | | | | | | | | | | | | | | | | |

Round Robin - Each match is best of 3 games to 15 points, if score is 14 all, play to 16. Each pool winner will be the team which has won the most matches. If matches are tied, total games won decides the winner. If games won are tied, the team who won the match between the two tied teams will be the winner. If a match requires a 3rd game, the change of server happens when the combined total of points reaches 15.